

- Volatility spiked amid fears that U.S.-China trade tensions may have damaged Q3 corporate earnings. Stocks suffered the biggest sell-off since February, and U.S. indices experienced particularly acute losses dragged by technology and industrial equities.
- In fixed-income markets, U.S. sovereign yields slipped by 5pb while Eurozone core sovereign yields and peripheral spreads were roughly stable.
- In FX markets, emerging-economy currencies depreciated against the U.S. dollar in a movement led by the Brazilian real, the Colombian peso and the South Korean Won (which weakened by around 1%). On the other hand, the Turkish lira recovered some ground as it appreciated by around 1.3%. The euro fluctuated around \$1.15.
- Today, the ECB will release the accounts of its September monetary policy meeting. Investors will also focus on the release of U.S. September CPI inflation figures.

Interest Rates (%)	10/10	10/9	Daily Change (basis points)	Weekly Change (basis points)	YTD (basis points)	YoY Change (basis points)
Eurozone						
ECB - Official Interest Rate (Refi)	0.00	0.00	0	0	0	0
Eonia	-0.37	-0.37	0	0	-2	-1
Swap Eonia (10Y)	0.88	0.87	1	1	18	18
3 months (Euribor)	-0.32	-0.32	0	0	1	1
12 months (Euribor)	-0.16	-0.16	0	0	3	3
Germany - 2-Year Bond	-0.52	-0.53	0	1	10	17
Germany - 10-Year Bond	0.55	0.55	0	8	13	9
France - 10-Year Bond	0.90	0.89	1	8	12	2
Italy - 10-Year Bond	3.50	3.47	3	19	150	135
Spain - 10-Year Bond	1.61	1.60	1	8	5	-2
Portugal - 10-Year Bond	1.96	1.98	-1	7	2	-37
Risk premium - Spain (10Y)	106	105	1	0	-8	-11
Risk premium - Portugal (10Y)	141	143	-2	-1	-11	-46
US						
Fed - Upper Bound	2.25	2.25	0	0	75	100
3 months (Libor)	2.42	2.42	0	1	73	100
12 months (Libor)	2.96	2.96	0	3	85	115
2-Year Bond	2.84	2.89	-5	-3	96	132
10-Year Bond	3.16	3.21	-5	-2	75	81
tock Markets	10/10	10/9	Daily Change (%)	Weekly Change (%)	YTD (%)	YoY Change (%
	*	*				
CaixaBank	3.91	3.92	-0.3	1.3	0.4	-3.8
BPI	1.47	1.46	0.7	-0.7	25.3	39.9
lbex 35	9163	9261	-1.1	-2.1	-8.8	-10.9
PSI 20	5036	5149	-2.2	-4.9	-6.5	-7.4
MIB	19719	20062	-1.7	-4.9	-9.8	-12.6
DAX	11713	11977	-2.2	-4.7	-9.3	-9.7
CAC 40	5206	5319	-2.1	-5.2	-2.0	-2.9
Eurostoxx50	3267	3322	-1.7	-4.1	-6.8	-9.4
FTSE 100	7146	7238	-1.3	-4.9	-7.1	-5.2
S&P 500	2786	2880	-3.3	-4.8	4.2	9.0
Nasdaq	7422	7738	-4.1	-7.5	7.5	12.4
Nikkei 225	23506	23469	0.2	-2.5	3.3	12.6
MSCI Emerging Index	986	994	-0.8	-4.8	-14.9	-11.8
Shanghai	2726	2721	0.2	-3.4	-17.6	-19.6
VIX Index	22.96	15.95	43.9	97.8	108.0	133.1
urrencies	10/10	10/9	Daily Change (%)	Weekly Change (%)	YTD (%)	YoY Change (%
EUR/USD	1.152	1.149	0.3	0.4	-4.0	-2.9
EUR/GBP	0.87	0.87	-0.1	-1.6	-1.7	-2.6
EUR/CHF	1.14	1.14	0.1	0.1	-2.5	-1.2
USD/JPY	112.27	112.96	-0.6	-2.0	-0.4	-0.2
USD/CNY	6.92	6.92	0.0	0.8	6.4	5.1
USD/MXN	19.15	19.04	0.6	0.6	-2.6	2.4
Commodities	10/10	10/9	Daily Change (%)	Weekly Change (%)	YTD (%)	YoY Change (%
Global Commodities Index	86.4	87.2	-1.0	-1.5	-2.0	1.9
Brent (US\$/barrel)	83.1	85.0	-2.2	-3.7	24.3	45.9
Gold (US\$/ounce)	1194.8	1189.8	0.4	-0.2	-8.3	-7.5
Metal Index	200.8	203.6	-1.4	-3.2	-12.8	-6.5
Agricultural Index	248.6	250.5	-0.8	0.5	-2.5	-1.4

Note (*): one more day for Asian stock markets

Selected Time Series



Jan-16 Apr-16 Jul-16 Oct-16 Jan-17 Apr-17 Jul-17 Oct-17 Jan-18 Apr-18 Jul-18 Oct-18

Yield on 10-year public debt: U.S. and Germany



Jan-16 Apr-16 Jul-16 Oct-16 Jan-17 Apr-17 Jul-17 Oct-17 Jan-18 Apr-18 Jul-18 Oct-18

Exchange rate: EUR/USD

(Dollars per euro)

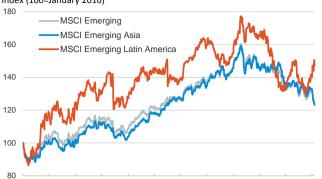


Jan-16 Apr-16 Jul-16 Oct-16 Jan-17 Apr-17 Jul-17 Oct-17 Jan-18 Apr-18 Jul-18 Oct-18

Brent oil price







Jan-16 Apr-16 Jul-16 Oct-16 Jan-17 Apr-17 Jul-17 Oct-17 Jan-18 Apr-18 Jul-18 Oct-18

Risk Premium on 10-year debt: Italy, Spain, and Portugal (basis points)

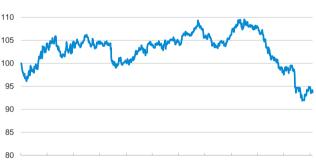
(20010 p0



Exchange rate: Emerging economies Index

Index (100=January 2016)

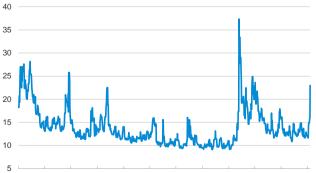




Jan-16 Apr-16 Jul-16 Oct-16 Jan-17 Apr-17 Jul-17 Oct-17 Jan-18 Apr-18 Jul-18 Oct-18

Implied volatility on US stock markets

VIX Index



Jan-16 Apr-16 Jul-16 Oct-16 Jan-17 Apr-17 Jul-17 Oct-17 Jan-18 Apr-18 Jul-18 Oct-18

Notice regarding publication of the CaixaBank "Daily Report".

The "Daily Report" is a publication by CaixaBank Research that contains information and opinions from sources considered to be reliable. This document is for informative purposes only and CaixaBank is not liable in any way for any use made thereof. The opinions and estimates are those of the CaixaBank Research and are liable to change without prior notice.